Advancing Student Success with Equity

An Outcomes Approach – Focusing on the SCFF metrics

A presentation to the Assembly Budget Committee

November 14, 2022



Sonya Christian Chancellor Kern CCD



Zav Dadabhoy President Bakersfield College



Claudia Habib President Porterville College



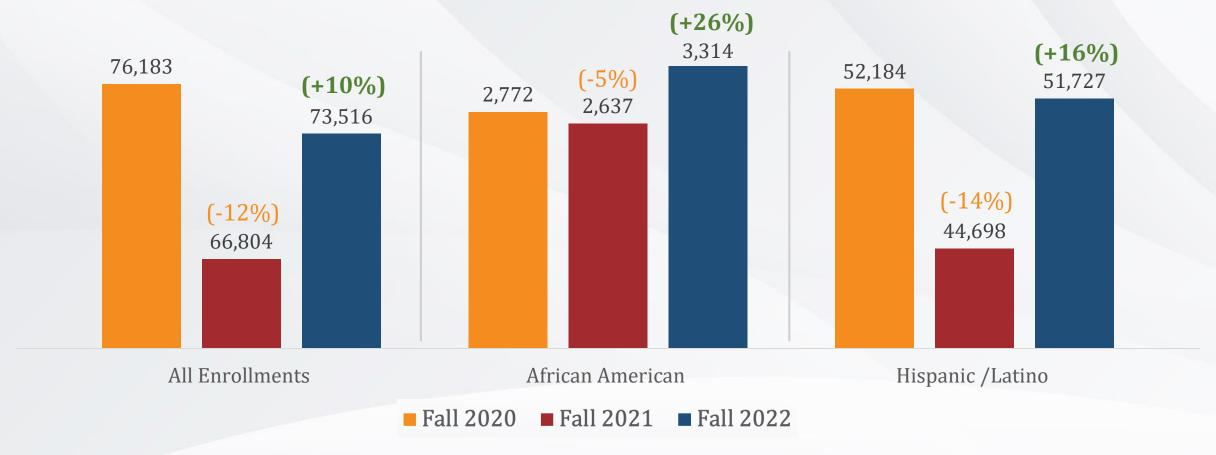
Sean Hancock President Cerro Coso College



#KernCCDDaringMightyThings

Enter the Path: High touch/tech targeted outreach. Stay on the Path: Completion coaching communities

Base Enrollments

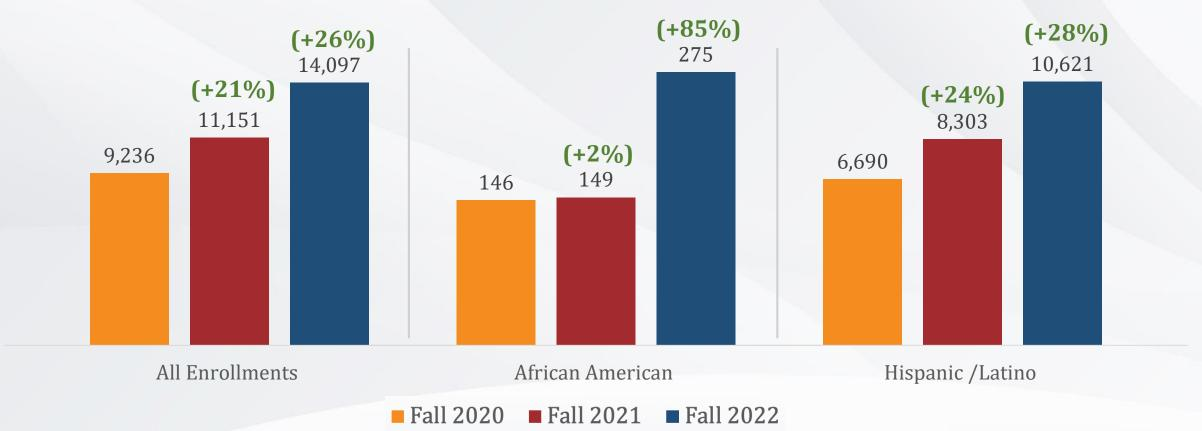






Connecting courses to certificate and degree pathways.

Early College (Special Admits)

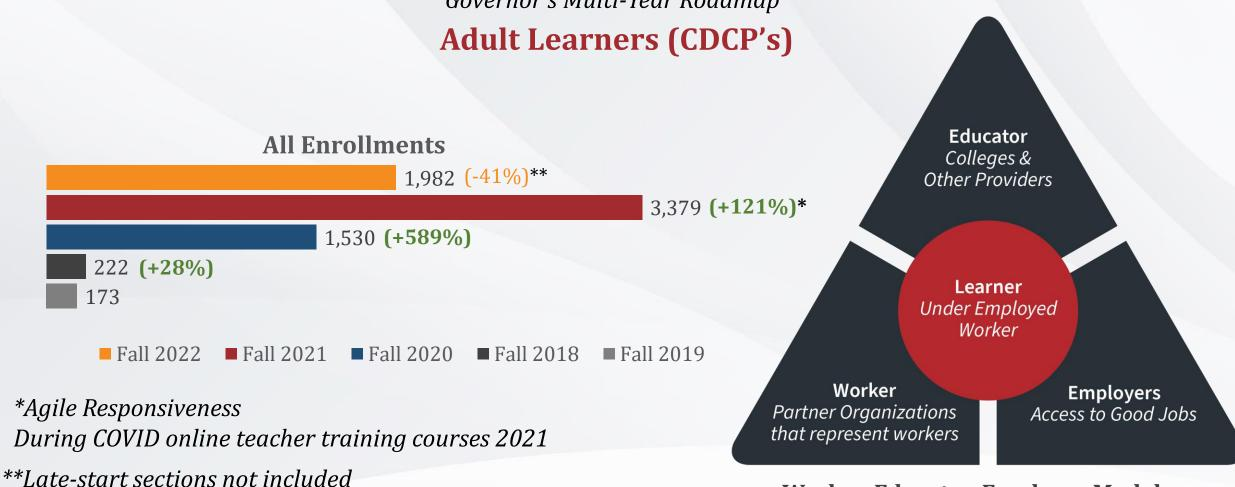


Every 9th grader in feeder high schools have a SEP, 3 college credits in 9th grade, at least 12 college credits when completing high school

The data was pulled as of November 1, 2022.



High-need fields of education, healthcare, technology, and climate action Governor's Multi-Year Roadmap



Worker-Educator-Employer Model



Student Success Metrics

	Fall 2020	Fall 2021	Fall 2022
Transferable English Enrollments	5,998	4,916 (-18%)	5,363 (+9%)
Transferable Math Enrollments	5,104	4,234 (-17%)	4,928 (+16%)
CTE Units Attempted	68,100	65,507 (-4%)	70,928 (+8%)

	2019-2020	2020-2021	2021-2022
Total Awards (Certs & Degrees)	7,860	7,988 (+2%)	9,732 (+22%)

